DATA SHEET



155.DMLL Base Low Level Doc M Pack

Complete with: ■ Low Level WC (460mm H) ■ Doc M ring seat ■ PVC flushpipe ■ Spatula flush handle

■ Wall basin 459 x 290 with left or right hand tap-hole and blanking plug ■ Basin brackets

■ Sequential mixer tap — chrome ■ Basin waste — 32mm chrome ■ 1 x hinged support rail — 760mm

■ 5 x grab rails – 35mm x 600mm ■ Back rest ■ White or Blue accessories





White: 155.DMLLW CODE: Blue: 155.DMLLB

WEIGHT: 50KG Combined

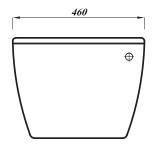
White Vitreous China **MATERIAL:**

Key features:

6ltr flush

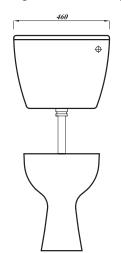
- Right or left hand lever option
- Anti-vandal cistern lid
- Horizontal outlet
- Side Inlet (left or right hand)
- Raised height
- WRAS approved

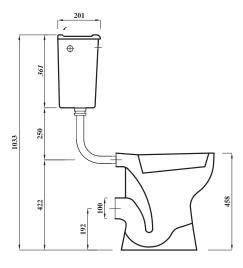


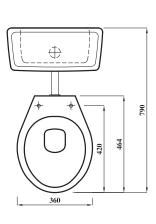


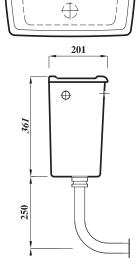
Description:

This comfort height WC is designed to be fully compliant with DocM. Its raised height and 790mm projection makes transferring to and from a wheelchair easier.









All dimensions are approximate and subject to normal ceramic variation. Although every effort is made not to change the above product specification, Claygate reserve the right to do so without prior notification if necessary.